









Benchmark Mining Systems For AngloAmerican

2013

Lay The Foundation Top 5 world rank – 8Mtpa

A sustainable Longwall 100 capability

- 100 hrs @ 1500 t/h
- · Moving towards Zero Harm

2016

Achieve Underground
Excellence
No 1 world rank – 12Mtpa

Best-in-class Longwall operations Fully automated >10 Mtpa ROM

- 120 hrs @ 2200 t/h
- · Achieving Zero Harm

2016+

Leverage Underground Excellence

Maintain industry leadership in underground coal mining

- Bring on new Anglo resources at benchmark levels
- Sustaining Zero Harm

Complete Mining System

Smart Service Performance & Life Cycle Management

Risk & Reward sharing

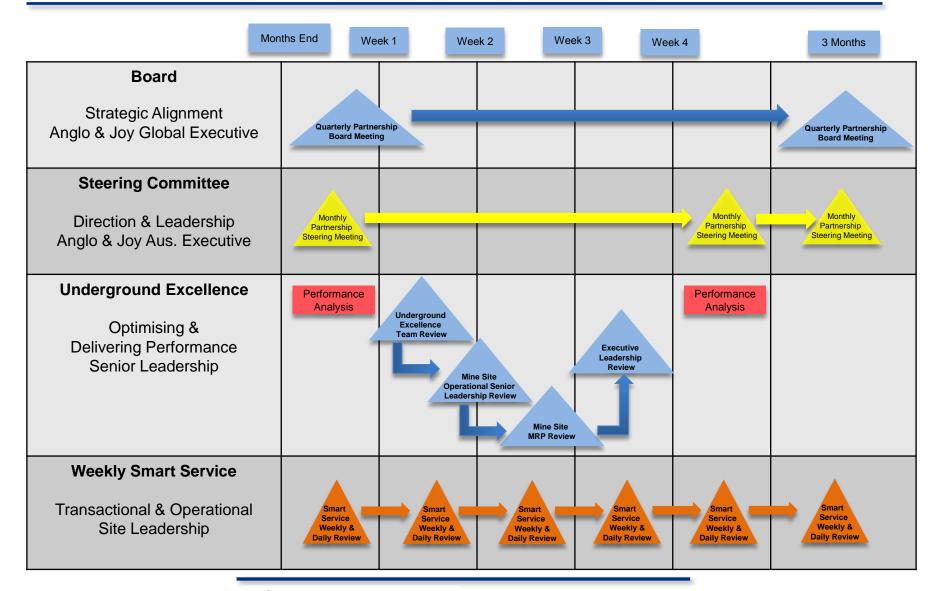
One scorecard, shared KPI's

Process optimization via Operational Excellence

Innovations that will lead to: Zero Harm, Highest Production & Lowest Cost/Ton

World class products, processes, and talent to drive profitable growth

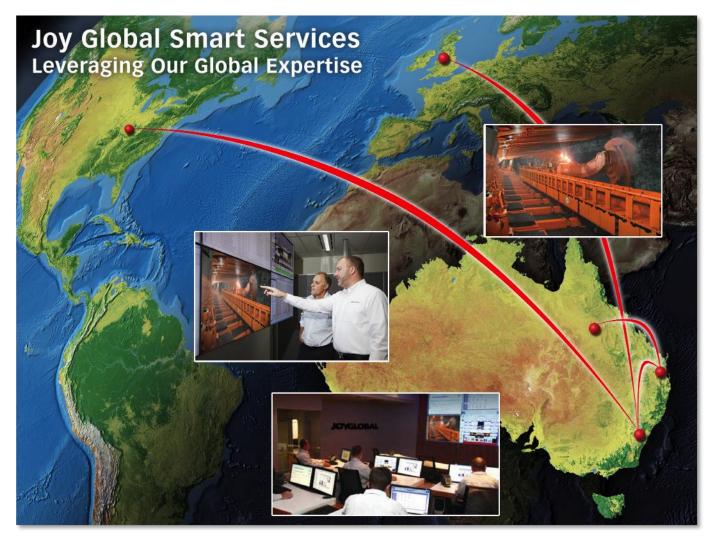
People & Process Architecture

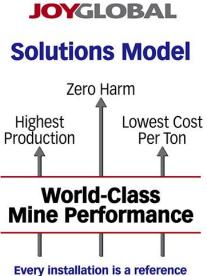






Smart Services – Mine of the Future








Step 1 Online data from operations continuously

- Step 2 Data analysed and recommendations formulated
- Step 3 Recommendations and remedial work planning fed back to site
- Step 4 Aligned with agreed KPI's








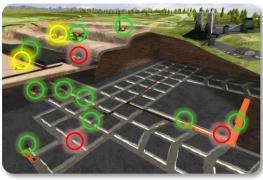
- Step 1 Online data from operations continuously
- Step 2 Data analysed and recommendations formulated
- Step 3 Recommendations and remedial work planning fed back to site
- Step 4 Aligned with agreed KPI's

Breakdown Root Cause Analysis



Repetitive alarms, Shift reports and Prognostic rules

Major Delay Elimination



Optimizing reliability

Performance optimization




Driving reliability & productivity





- Step 1 Online data from operations continuously
- Step 2 Data analysed and recommendations formulated
- Step 3 Recommendations and remedial work planning fed back to site
- Step 4 Aligned with agreed KPI's



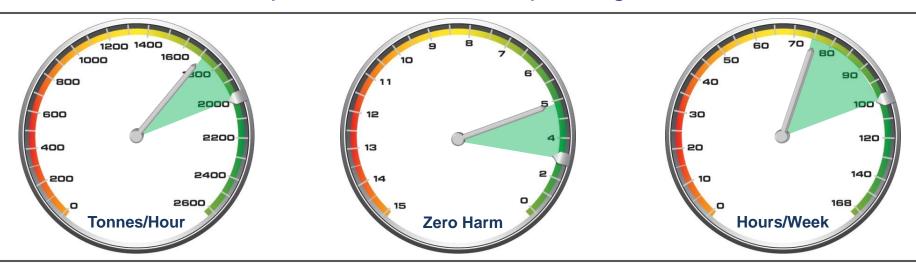




- Step 1 Online data from operations continuously
- Step 2 Data analysed and recommendations formulated
- Step 3 Recommendations and remedial work planning fed back to site

Step 4 Aligned with agreed KPI's

Top 5 WorldRrank – 8Mtpa Longwall







- Step 1 Online data from operations continuously
- Step 2 Data analysed and recommendations formulated
- Step 3 Recommendations and remedial work planning fed back to site

Step 4 Aligned with agreed KPI's

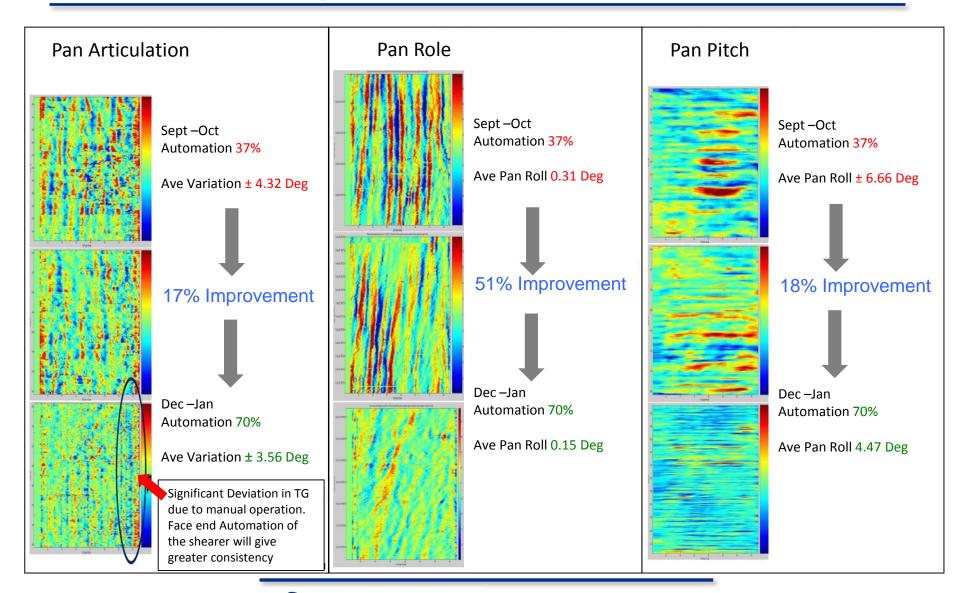
#1 World Rank – 12Mtpa Longwall







Automation For Improved Horizon Control - AFC

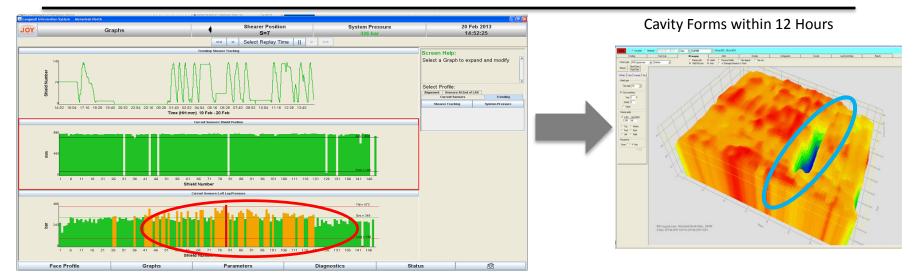






Example of Hi Set Pressure Incident

Event Detected



Response to Incident Detection

Alert Generated

PreVail Health Management Alert

Event Occurred: Apr 29 2013 8:28PM

Anglo American: Moranbah North Coal: LW1002

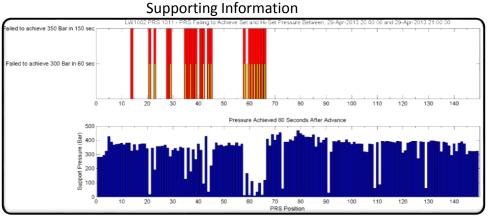
TagName: PRS_1011E

Alert: Multiple RS Not Achieving Set Pressure

Priority: Very High Component: PRS

Parameter: AT: Consecutive RS 66 to 58
Event Created: Apr 29 2013 11:08PM

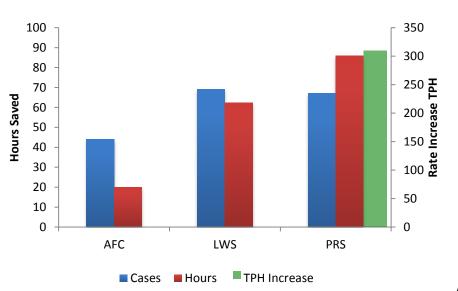


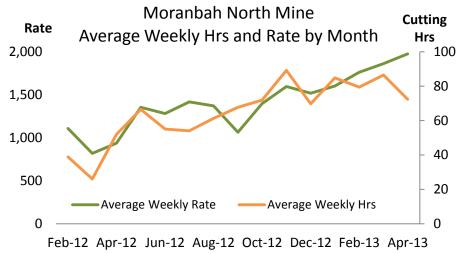






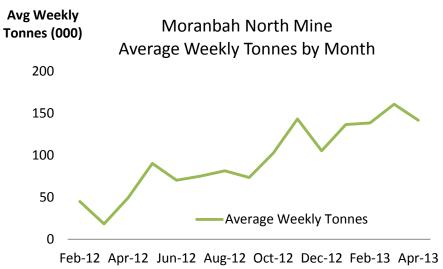
Results





Completed 180 cases
Saved 168 Hours
Rate increase 309 Tonnes per Hour
Value in Tonnes/Year = 1,85 M Tonnes

Note: Value calculated on 100Hr's per week at 1500Tons per Hour







Smart Services in Support of Benchmark Longwall Production



